



Ziehm Solo. Big things come in small packages. With its all-in-one design, Ziehm Solo is one of the most compact and versatile C-arms available.

- ightarrow Single component design with full-size monitor mounted on C-arm
- → Simple positioning around patient and table due to Ziehm Solo's large C-arm free space, depth and 135° orbital rotation
- → Advanced performance with state-of-the art imaging technology
- ightarrow Quick and simple imaging for Orthopedics, Pain Management and General Surgical Applications
- → Versatile viewing options at the C-arm, optional Ziehm Viewing Station or ceiling-suspended monitors

01/Versatile solution for small operating rooms. Configurable to fit your needs.

Compact design

Ziehm Solo is one of the most compact C-arms on the market. Ziehm Solo comes standard with a rotating, 24" splitscreen monitor mounted on the C-arm, eliminating the need for a separate monitor cart. All functions required for image capturing, processing and archiving are integrated into the C-arm. Its compact design and easy-drive system make Ziehm Solo ideal for even the smallest ORs. As with all Ziehm Imaging C-arms, all movements are fully counterbalanced in every position, making the unit extremely convenient to use.

Flexible configurations

As an option, Ziehm Solo can be easily supplemented with an extra viewing station or with ceiling-mounted monitors. The Ziehm Viewing Station provides enhanced flexibility during interventions and includes an additional synchronized Solo Center user interface. This allows you to conveniently operate the system from the Ziehm Viewing Station and C-arm. The optional ceiling-mounted monitors can be mounted to existing suspension systems, giving you additional viewing options while saving space in the OR.

You are also free to combine the various configuration options as needed.



Configuration 1:

Flatscreen directly mounted on C-arm

Most compact configuration of Ziehm Solo with a high-resolution 24" splitscreen monitor or alternatively dual 19" flatscreen monitors.





A 24" landscape splitscreen monitor or dual 19" monitors can be attached to existing wall or ceiling support arms to increase flexibility and save OR space. (Ceiling support arm is not provided by Ziehm Imaging)

The integrated monitor is not required if the mobile stand is used with the Ziehm Viewing Station or ceiling-mounted monitors.

Configuration 2:

Ziehm Solo with Ziehm Viewing Station

The C-arm can be easily supplemented with an extra Viewing Station featuring a 24" landscape splitscreen monitor or dual 19" flatscreen monitors.



The system can be freely positioned as the Ziehm Viewing Station and C-arm interfaces are synchronized.

Configuration 3:

Ziehm Solo with wall- or ceiling-mounted monitors

This space-saving configuration maximizes available space in the OR.

02/Best image quality. Minimum dose. For a wide variety of applications.

High-resolution imaging

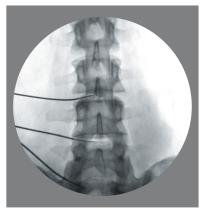
- Compact monoblock generator
- Sharp images from pulse technology to reduce motion-related blurring
- Reduced dose from pulse technology
- High dynamic range CCD camera
- 1kx1k resolution with more than 4,000 shades of gray for visualizing small anatomic details
- More generator output contributes to image quality due to minimal generator-to-tube cabling

Contrast-rich visualization

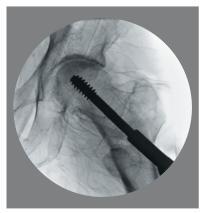
- Variety of contrast rich display options
- Optimal viewing of the finest details from any angle

Automatic adjustment

Ziehm Solo is optionally available with Object Detected Dose Control (ODDC). This function adapts all settings to the patient's anatomy. Thanks to 256 measurement cells, it automatically detects the object's position in the whole field of view and adjusts the system accordingly to always get a crystal-clear image – even if the object is not centered. It also dynamically adjusts generator output and video levels to the patient's anatomy by detecting motion and any metallic devices placed in the area of interest. Both patients and OR staff benefit from fast, superb-quality imaging and minimal dose levels.

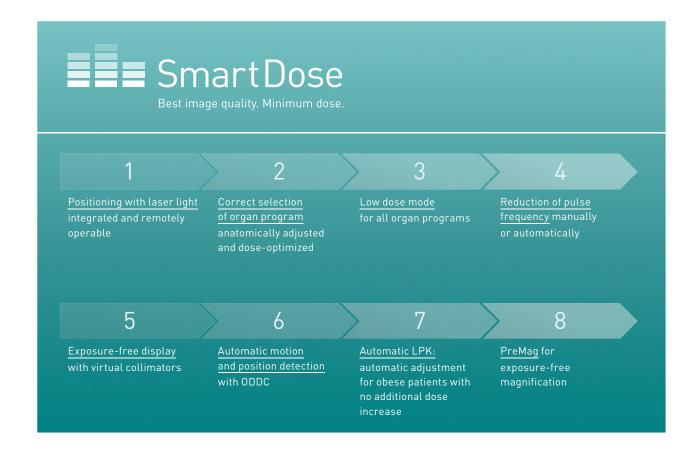






Comprehensive concept for dose reduction

Ziehm Imaging has incorporated SmartDose in the current generation of mobile C-arms. This comprehensive concept for dose reduction allows the physician and staff to significantly reduce dose while optimizing image quality. SmartDose benefits both patients and staff alike. With savings up to 60 % Ziehm Imaging sets the standard in user-friendly adjustment of dose exposure.



03/New dimension in user-friendliness.

Tailored support for clinical workflows with new levels of intuitive guidance.

Intuitive workflow

Ziehm Solo's user interface and intelligent user menus provide simple and intuitive operation. You will benefit from synchronized touchscreens featuring clear and easy-to-follow icons. Ziehm SmartEye technology mirrors the monitor image to the touchscreen, giving the operator a live image to keep track of current image orientation and object position. From a shortlist of anatomical programs, the operator simply selects the desired option, and Ziehm Solo automatically adjusts system performance to the region of interest, always ensuring the best image at the lowest possible dose.

Seamless integration

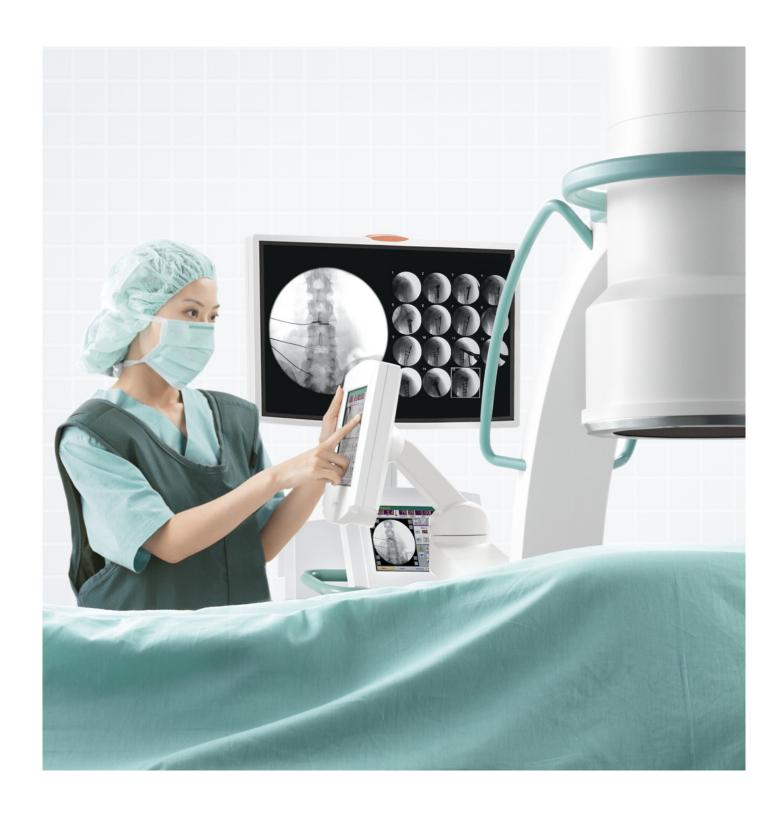
Ziehm Solo's open Ziehm NetPort interface enables easy integration into existing IT networks. X-rays saved in DICOM 3.0 format are transferred to the PACS, and patient data can be exchanged with HIS/RIS. Data can be retrieved from the monitor cart at any time. It can also be backed up to DVD or USB stick and printed on transparencies or paper.

Fit for the future

The graphical user interface and the open, modular software architecture ensure maximum flexibility. Ziehm Solo can be upgraded and expanded as needs change.

Features	
Footprint	8.6 sq ft (0.8 m²)
C-arm opening	29.9" (76 cm)
1kx1k technology	•
Touchscreen user interface	•
Pulsed monoblock generator with 30 pulses/s	•
Ziehm SmartEye with SmartControl	•
SmartArchive	optional

Ziehm Viewing Station	optional
Monitors for existing ceiling support arms	optional
DICOM 3.0	•
WLAN	optional
Printer/DVD	optional
Cineloop/DSA	optional



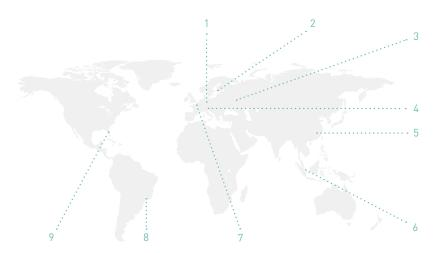
<u>04/Service</u>. We make sure you get the best results from the best products.

Close to you

Regardless of your needs, our experts are on hand. Thanks to our worldwide network of service centers, you can always rely on Ziehm Imaging for flexible and fast service.


Keeping you at the cutting edge

With Ziehm Academy you can enhance your clinical knowledge, find out more about mobile C-arms and receive custom trainings. The courses cover the full clinical spectrum, from general operator training and technical workshops through to high-level training sessions.



Offices

- 1 Nuremberg (Germany)
- 2 Kerava (Finland)
- 3 Moscow (Russia)
- 4 Reggio Emilia (Italy)
- 5 Shanghai (China)
- 6 Singapore (Singapore)
- 7 Paris (France)
- 8 São Paulo (Brazil)
- 9 Orlando, FL (USA)



<u>Headquarters</u>

Germany

Ziehm Imaging GmbH
Donaustrasse 31
90451 Nuremberg, Germany
Phone +49.(0) 911.2172-0
Fax +49.(0) 911.2172-390
info@ziehm-eu.com

USA

Ziehm Imaging Inc. 6280 Hazeltine National D Orlando, FL 32822, USA Phone +1.(407) 615-8560 Fax +1.(407) 615-8561 mail@ziehm.com Italy

Ziehm Imaging Srl.
Via Martiri di Legoreccio. 14
Localitá Croce
42035 Castelnuovo né Monti
Reggio Emilia, Italy
Phone +39.05 22.61 08 94
Fax +39.05 22.61 2477
sergio.roncaldi@ziehm-eu.com

Brazi

Ziehm Medical do Brasil Av. Roque Petroni Jr., 1089 cj 904 04707-000 São Paulo, Brazil Phone +55.(11) 3033.59 99 Fax +55.(11) 30 33.59 97 samuel.almeida@ziehm.com

France

Ziehm Imaging S.A.R.L.

1, Allée de Londres
91140 Villejust, France
Phone +33.169071665
Fax +33.169071696
thierry.dodier@ziehm-eu.com
dominique.desvaux@ziehm-eu.com

China

Ziehm Medical Shanghai Co., Ltd Hongqiao New Tower Centre Rm 06-07, 25/F 83 Loushanguan Road Shanghai, P.R. China; 200336 Phone +86.[0] 21.6236 99 03 Fax +86.[0] 21.6236 99 16 kevin tannifiziehm net cn

Russia

Ciehm Imaging Russia

1/17 bldg. 4A

Pokrovsky bulvar

Moscow, 101000, Russia

Phone +7.495.7757321

Fax +7.495.7757324

Singapore

Ziehm Imaging Singapore Pte. Ltd 7030 Ang Mo Kio Ave 5 #08-53 Northstar@AMK Singapore 569880, Singapore Phone +65.639.18600 Fax +65.639.63009 colin loo@ziehm-eu com