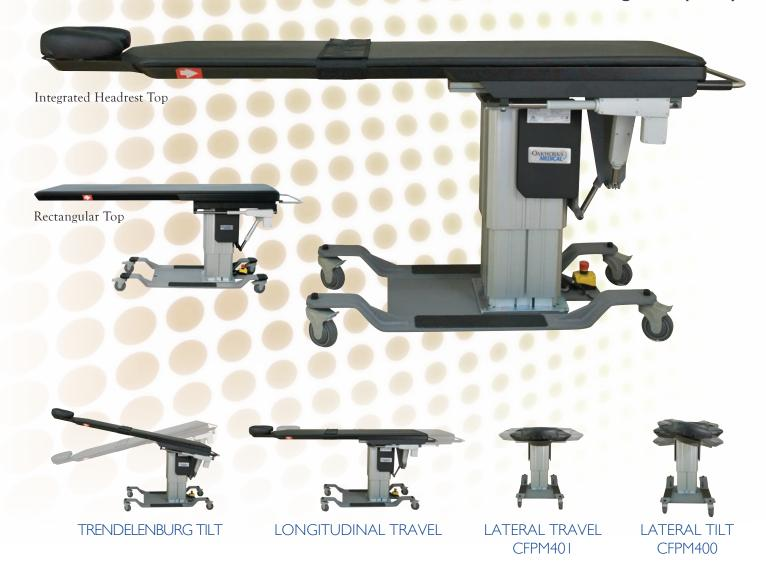
CFPM400 & CFPM401 Imaging Tables

- Industry's Largest Adjustable Height Range 26"- 44"
- 56" Metal Free Imaging Space
- Cost Effective 4 Movement Table
- 500 lb Patient Weight Capacity









CFPM400 #75204-T01 Integrated Rectangular

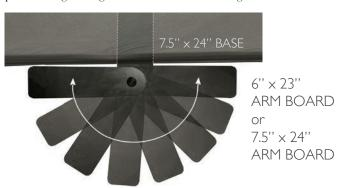
#75206-T01 Integrated #75207-T01 Rectangular

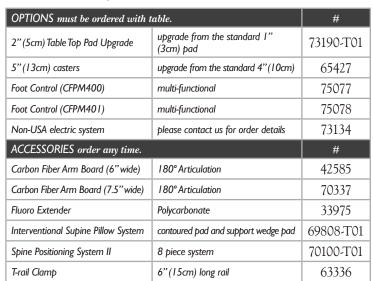
	ŭ .			
FEATURES				
Carbon Fiber Top 56" Metal free imaging space	Integrated Headrest 22" (56cm) wide x 84" (214cm) long Rectangular 24" (61cm) wide x 80" (203cm) long			
CFPM400 MOVEMENTS				
Motion I	Electric Height Range 26"- 44" (66-112cm)			
Motion 2	Electric Trendelenburg tilt +15°/-12°			
Motion 3	Electric Longitudinal travel 10" (25cm)			
Motion 4	Electric Lateral tilt ±15°			
CFPM401 MOVEMENTS				
Motion I	Electric Height Range 26"- 44" (66-112cm)			
Motion 2	Electric Trendelenburg tilt +15°/-11°			
Motion 3	Electric Longitudinal travel 10" (25cm)			
Motion 4	Electric Lateral travel ±4"(10cm)			
Controls	Multi-function hand control			
Weight Capacity	500 lb (227kg)			
Product Weight	475 lb (216kg)			
Included Features	I''(3cm) Radiolucent Comfort Foam™ table top pad, 4"(10cm) locking casters, Crescent face rest pad (included with integrated headrest top), patient safety straps (2)			
Warranty	3 years parts, 2 years labor			
Safety Listings	FDA listed, CE marked, cETLus approved, CB Certificate			

SINICLE	CARBON	FIRER	ΛPM	ROARD
SIINGLE	CARDUIN	LIDEL /	A Γ Γ Γ	DUANU

#42585-T01 - 6" wide #70337-T01 - 7.5" wide

Fully radiolucent with a 180° range of motion, the arm board requires no mounting or attachment hardware and simply slides under the table top pad. It can be used on any fluoroscopy table and will support arms and feet in a variety of positioning configurations. Folds for storage.





SPINE POSITIONING SYSTEM II #70100-T01

Optimal Imaging

High radiolucency and flexibility for ideal cervical, thoracic and lumbar visualization.

• Enhanced Patient Comfort
Minimize unwanted
movement and reduce
procedure time.

Large contoured torso pad cradles patient & the strap securely fastens the system to the table.

6" ADJUSTABLE T-RAIL CLAMP #6.

The adjustable T-Rail clamp can be positioned along the grooved table top edge. Clamp is also removable.

 Accommodates a variety of T-rail attachable accessories

• 150 lb (68kg) weight rating





